

Control Premium & Discount for Lack of Marketability Study Issue 4 – 2022

	3 rd Quarter of 2022	Trailing 12-months
Cover Period	1 July 2022 to 30 September 2022	1 October 2021 to 30 September 2022
Published Notifiable Transactions Circular on HKEX	94	375
Including Full Valuation Reports with the Adoption of a Control Premium	4	19
Including Full Valuation Reports with the Adoption of a Discount for Lack of Marketability	9	27

Disclaime

The data used in this publication have been extracted from the HKEX website. Moore does not warrant the completeness and accuracy of such data nor the results of our analysis. Despite we strive our best to provide the best information quality, this publication is included to the purposes only and it should not be used for any other purposes such as financial, investment, legal or consulting purposes. Moore will not be liable to any references made to this publication nor any lost due to the reliance



2022 3rd Quarter Key Findings

Control Premium

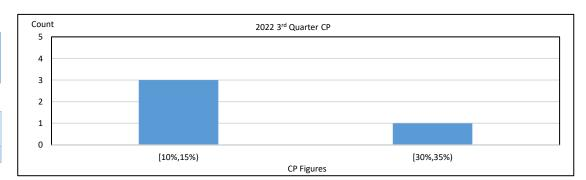
- 4 out of 94 circulars included valuation reports with the adoption of 4 control premium ("CP").
- 25.0% of valuers quoted figures from the 'Control Premium Study' by FactSet Mergerstat, LLC.
- 75.0% of valuers quoted figures from other sources.

Table 1(a) Summary Statistics of CP adopted

CP Range	CP Average	CP Median	CP Upper Quartile	CP Lower Quartile	
10.0% - 33.9%	17.2%	12.5%	18.2%	11.5%	

Table 1(b) Sources of CP

'Control Premium Study' published by FactSet Mergerstat, LLC	Others
1	3



Discount for Lack of Marketability

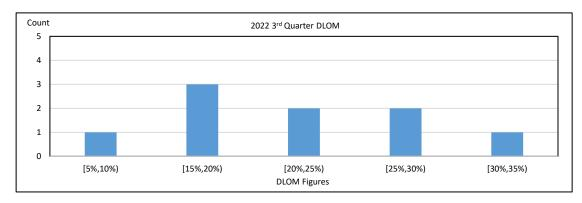
- 8 out of 94 circulars included valuation reports with the adoption of 9 discount for lack of marketability ("DLOM").
- 77.8% of valuers quoted figures from the 'Stout Restricted Stock Study Companion Guide' by Stout Risius Ross, LLC.
- 22.2% of valuers quoted figures from other sources.

Table 2(a) Summary Statistics of DLOM adopted

DLOM Range	DLOM Average	DLOM Median	DLOM Upper Quartile	DLOM Lower Quartile
9.6% - 30.0%	20.1%	20.6%	25.0%	15.8%

Table 2(b) Sources of DLOM

'Stout Restricted Stock Study Companion Guide' by Stout Risius Ross, LLC	Others
7	2



30 September 2022 Trailing 12-Months Key Findings

Control Premium

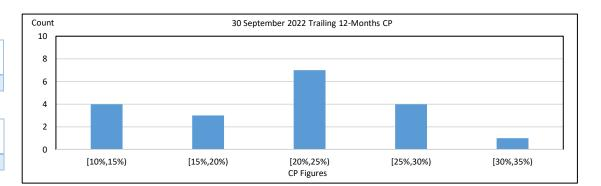
- 18 out of 375 circulars included valuation reports with the adoption of 19 control premium.
- 68.4% of valuers quoted figures from the 'Control Premium Study' by FactSet Mergerstat, LLC.
- 31.6% of valuers quoted figures from other sources.

Table 3(a) Summary Statistics of CP adopted

CP Range	CP Average CP Median		CP Upper Quartile	CP Lower Quartile	
10.0% - 33.9%	20.4%	20.2%	24.9%	15.0%	

Table 3(b) Sources of CP

'Control Premium Study' published by FactSet Mergerstat, LLC	Others
13	6



Discount for Lack of Marketability

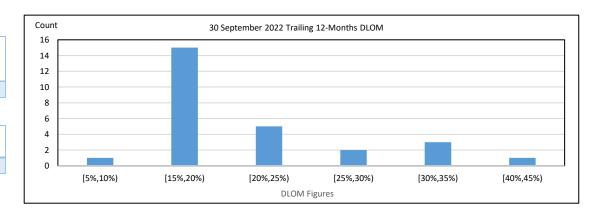
- 26 out of 375 circulars included valuation reports with the adoption of 27 discount for lack of marketability.
- 74.1% of valuers quoted figures from the 'Stout Restricted Stock Study Companion Guide' by Stout Risius Ross, LLC.
- 25.9% of valuers quoted figures from other sources.

Table 4(a) Summary Statistics of DLOM adopted

DLOM Range	DLOM Average	DLOM Median	DLOM Upper Quartile	DLOM Lower Quartile
9.6% - 42.9%	20.1%	15.8%	24.4%	15.8%

Table 4(b) Sources of DLOM

'Stout Restricted Stock Study Companion Guide' by Stout Risius Ross, LLC	Others
20	7



FY 2022 3rd Quarter Research Summary

Publish Date	Stock Code	Listed Entity	Valuation Subject	Location ¹	Transaction Type	Equity Stake (%)	Connected Transaction	CP Figure	DLOM Figure
29-Jul- 2022	1230	Yashili International Holdings Ltd	Chilled Business JVs	China	Major Transaction	20.0%	Yes	N/A	9.60%
29-Jul- 2022	1230	Yashili International Holdings Ltd	Chilled Business JVs	China	Major Transaction	20.0%	Yes	N/A	27.30%
02-Aug- 2022	1563	International Alliance Financial Leasing Co., Ltd.	Yantai Nanshan University	China	Extreme Transaction	70.0%	Yes	33.90%	15.80%
29-Aug- 2022	1395	ELL Environmental Holdings Limited	Haian Hengfa Wastewater Treatment Company Limited	China	Very Substantial Disposal	70.0%	No	N/A	16.20%
31-Aug- 2022	1201	Tesson Holdings Limited	Nanjing Rongzhou Cultural Industry Investment Company Limited	China	Major Transaction	100.0%	No	10.00%	20.60%
14-Sep- 2022	8349	Yunhong Guixin Group Holdings Limited	Nantong Deerhui Precision Equipment Technology Co., Ltd.	China	Major Transaction	100.0%	No	N/A	20.60%
15-Sep- 2022	2799	China Huarong Asset Management Co., Ltd.	Huarong International Trust Co., Ltd	China	Major Transaction	76.8%	Yes	12.99%	N/A
20-Sep- 2022	1693	BGMC International Limited	BGMC Bras Power Sdn Bhd	China	Very Substantial Disposal	95.0%	Yes	N/A	15.80%
26-Sep- 2022	6919	Renrui Human Resources Technology Holdings Limited	Shanghai Sirui Information Technology Company Limited	China	Major Transaction	46.0%	No	12.00%	30.00%
30-Sep- 2022	899	Asia Resources Holdings Limited	Hong Kong Spring Water Ding Dong Group Company Limited	China	Major Transaction	80.0%	Yes	N/A	25.00%

Remarks:

- Location refers to the location of the valuation subject.
 For each circular we studied, if there are more than one valuation subject involved:
 - we report in the above table in separate rows per valuation subject; and
 - the CP and DLOM figures in each row weight equally in our statistical analysis, if any.

30 September 2022 Trailing 12-Months Research Summary

Publish Date	Stock Code	Listed Entity	Valuation Subject	Location ¹	Transaction Type	Equity Stake (%)	Connected Transaction	CP Figure	DLOM Figure
28-Oct- 2021	8279	AGTech Holdings Limited	Macau Pass Holding Ltd.	China	Very Substantial Acquisition	1.0%	Yes	27.20%	15.80%
23-Nov- 2021	152	Shenzhen International Holdings Limited	Shenzhen Investment International Capital Holdings Infrastructure	China	Major Transaction	60.0%	Yes	15.00%	N/A
23-Nov- 2021	548	Shenzhen Expressway Company Limited	Shenzhen Investment International Capital Holdings Infrastructure	China	Major Transaction	60.0%	Yes	15.00%	N/A
24-Nov- 2021	1165	Shunfeng International Clean Energy Limited	Baoshan Changshan SPA, Junxin SPA & Kezhou Baishide SPA	China	Very Substantial Disposal	100.0%	No	24.80%	15.80%
25-Nov- 2021	8305	Tong Kee (Holding) Limited	Treasure Mark Global Ltd.	China	Major Transaction	100.0%	No	25.00%	15.80%
10-Dec- 2021	2222	NVC International Holdings Limited	Brilliant Lights International Holding Pte. Ltd.	Singapore	Non-Exercise of the Subscription Right	30.0%	Yes	N/A	30.90%
15-Dec- 2021	3816	KFM Kingdom Holdings Limited	Kingdom (Reliance) Precision Parts Manufactory Holdings Limited	China	Major Transaction	100.0%	Yes	17.90%	15.80%
21-Dec- 2021	6093	Hevol Services Group Co. Limited	Guizhou Zhongtie Xinglong Property Management Co., Ltd.	China	Major Transaction	70.0%	No	24.80%	20.60%
24-Dec- 2021	1165	Shunfeng International Clean Energy Limited	Hebei Sanlong SPA & Shangyi County Shunneng SPA	China	Very Substantial Disposal	100.0%	No	24.80%	15.80%
18-Jan- 2022	1969	China Chunlai Education Group Co., Ltd.	Tianping College of Suzhou University of Science and Technology	China	Major Transaction	100.0%	No	28.80%	16.29%
21-Jan- 2022	3963	China Rongzhong Financial Holdings Company Limited	Guizhou Zhongtie Xinglong Property Management Co., Ltd.	China	Major Transaction	51.0%	Yes	25.50%	24.00%
21-Feb- 2022	1358	PW Medtech Group Limited	Beijing Ruijian High-Tech Biological Technology Co., Ltd	China	Major Transaction	58.2%	Yes	N/A	15.47%
23-Mar- 2022	827	Ko Yo Chemical (Group) Limited	Jiangsu Bluestar Green Material Co., Ltd.	China	Major Transaction	90.0%	Yes	N/A	15.80%

Publish Date	Stock Code	Listed Entity	Valuation Subject	Location ¹	Transaction Type	Equity Stake (%)	Connected Transaction	CP Figure	DLOM Figure
24-Mar- 2022	1195	Kingwell Group Limited	Shenzhen Hailian Property Management Co., Ltd. and Huizhou Huiyang Peninsula One Property Management Co., Ltd	China	Very Substantial Disposal	51.0%	No	20.60%	24.80%
20-Apr- 2022	2668	Pak Tak International Limited	Golden Affluent Limited	China	Major Transaction	14.7%	No	10.00%	15.00%
19-May- 2022	295	Kong Sun Holdings Limited	Baofeng Xintai Photovoltaic Power Technology Development Limited	China	Major Transaction	50.0%	No	20.00%	42.90%
19-May- 2022	295	Kong Sun Holdings Limited	Jiyuan Dayu Jiangshan Photovoltaic Power Generation Limited	China	Major Transaction	100.0%	No	20.00%	15.80%
06-Jun- 2022	1555	MIE Holdings Corporation	Palaeontol B.V.	Netherlands	Very Substantial Disposal	40.0%	No	N/A	30.00%
27-Jun- 2022	1938	Chu Kong Petroleum and Natural Gas Steel Pipe Holdings Limited	Al-Qahtani PCK Pipe Company	Saudi Arabia	Major Transaction	50.0%	No	N/A	15.80%
29-Jun- 2022	8480	Furniweb Holdings Limited	Energy Solution Global Limited	China	Major Transaction	62.8%	Yes	20.20%	15.80%
29-Jul- 2022	1230	Yashili International Holdings Ltd	Chilled Business JVs	China	Major Transaction	20.0%	Yes	N/A	9.60%
29-Jul- 2022	1230	Yashili International Holdings Ltd	Chilled Business JVs	China	Major Transaction	20.0%	Yes	N/A	27.30%
02-Aug- 2022	1563	International Alliance Financial Leasing Co., Ltd.	Yantai Nanshan University	China	Extreme Transaction	70.0%	Yes	33.90%	15.80%
29-Aug- 2022	1395	ELL Environmental Holdings Limited	Haian Hengfa Wastewater Treatment Company Limited	China	Very Substantial Disposal	70.0%	No	N/A	16.20%
31-Aug- 2022	1201	Tesson Holdings Limited	Nanjing Rongzhou Cultural Industry Investment Company Limited	China	Major Transaction	100.0%	No	10.00%	20.60%
14-Sep- 2022	8349	Yunhong Guixin Group Holdings Limited	Nantong Deerhui Precision Equipment Technology Co., Ltd.	China	Major Transaction	100.0%	No	N/A	20.60%
15-Sep- 2022	2799	China Huarong Asset Management Co., Ltd.	Huarong International Trust Co., Ltd	China	Major Transaction	76.8%	Yes	12.99%	N/A

Publish Date	Stock Code	Listed Entity	Valuation Subject	Location ¹	Transaction Type	Equity Stake (%)	Connected Transaction	CP Figure	DLOM Figure
20-Sep- 2022	1693	BGMC International Limited	BGMC Bras Power Sdn Bhd	China	Very Substantial Disposal	95.0%	Yes	N/A	15.80%
26-Sep- 2022		Renrui Human Resources Technology Holdings Limited	Shanghai Sirui Information Technology Company Limited	China	Major Transaction	46.0%	No	12.00%	30.00%
30-Sep- 2022	899	Asia Resources Holdings Limited	Hong Kong Spring Water Ding Dong Group Company Limited	China	Major Transaction	80.0%	Yes	N/A	25.00%

Remarks:

- Location refers to the location of the valuation subject.
 For each circular we studied, if there are more than one valuation subject involved:

 we report in the above table in separate rows per valuation subject; and
 the CP and DLOM figures in each row weight equally in our statistical analysis, if any.

Further Research and Analysis

The above table represents an extract of our comprehensive research. Further research data and analysis are available upon request.

For details, please contact Kenneth Ma, Director of Moore Transaction Services Limited, at kennethma@moore.hk.

How Moore Transaction Services Can Help

- Moore is a global accounting and advisory network with more than 600 offices in over 110 countries across the globe.
- Our clients range from quoted companies and large private companies to smaller owner-managed businesses, covering a wide variety of industry sectors.
- Our Transaction Services Team comprises charter holders or members of professional bodies such as CFA, CAIA, RICS and HKICPA.
- We have extensive sector knowledge to provide customised advice to suit each client, considering their size, capabilities and goals.
- Backed by our international network, we have the capabilities to provide clients with all solutions and expertise they require and wherever they choose to do business.

Contact Us

Patrick A. Rozario
Transaction Services Managing Director

T +852 2738 7769

E patrickrozario@moore.hk



Kenneth Ma Transaction Services Director

T+852 2738 4633

E kennethma@moore.hk



