

# CONTROL PREMIUM & DISCOUNT FOR LACK OF MARKETABILITY STUDY

Issue 4 - October 2023

## **SUMMARY**

	3 <sup>rd</sup> Quarter of 2023	Trailing 12-months
Cover Period	1 Jul 2023 to 30 Sep 2023	1 Oct 2022 to 30 Sep 2023
Published Notifiable Transactions Circular on HKEX	74	355
Including Full Valuation Reports with the Adoption of a Control Premium	8	24
Including Full Valuation Reports with the Adoption of a Discount for Lack of Marketability	10	32

#### Disclaimer

The data used in this publication have been extracted from the HKEX website. Moore does not warrant the completeness and accuracy of such data nor the results of our analysis. Despite we strive our best to provide the best information quality, this publication is intended for reference purposes only and it should not be used for any other purposes such as financial, investment, legal or consulting purposes. Moore will not be liable to any references made to this publication nor any lost due to the reliance of any information contained herein.

# 2023 3<sup>rd</sup> Quarter Key Findings

## **Control Premium**

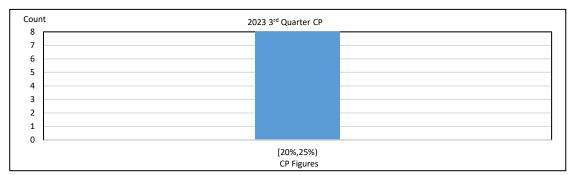
- 2 out of 74 circulars included valuation reports with the adoption of 8 control premiums ("CP").
- 100.0% of valuers quoted figures from the 'Control Premium Study' by FactSet Mergerstat, LLC.

Table 1(a) Summary Statistics of CP adopted

CP Range CP		CP Median	CP Upper	CP Lower	
Average			Quartile	Quartile	
20.0%- 23.3%	20.7%	20.0%	20.7%	20.0%	

Table 1(b) Sources of CP

'Control Premium Study' published by FactSet Mergerstat, LLC	Others
8	-



## **Discount for Lack of Marketability**

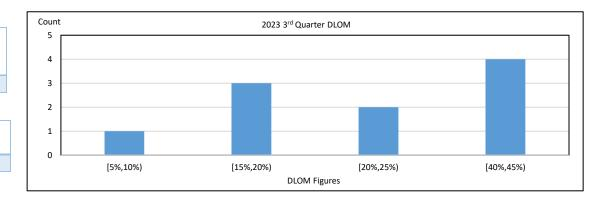
- 4 out of 74 circulars included valuation reports with the adoption of 10 discounts for lack of marketability ("DLOM").
- 90.0% of valuers quoted figures from the 'Stout Restricted Stock Study Companion Guide' by Stout Risius Ross, LLC.
- 10.0% of valuers quoted figures from other sources.

Table 2(a) Summary Statistics of DLOM adopted

DLOM Range	DLOM Average	DLOM Median	DLOM Upper Quartile	DLOM Lower Quartile
9.0%- 42.9%	27.0%	20.5%	42.9%	16.1%

Table 2(b) Sources of DLOM

'Stout Restricted Stock Study Companion Guide' by Stout Risius Ross, LLC	Others
9	1



# **30 September 2023 Trailing 12-Months Key Findings**

### **Control Premium**

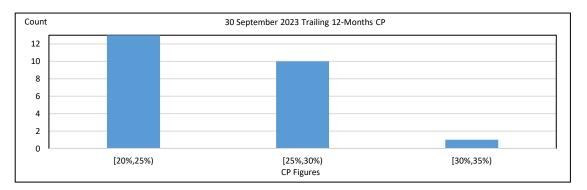
- 26 out of 355 circulars included valuation reports with the adoption of 24 control premiums.
- 87.5% of valuers quoted figures from the 'Control Premium Study' by FactSet Mergerstat, LLC.
- 12.5% of valuers quoted figures from other sources.

Table 3(a) Summary Statistics of CP adopted

CP Range CP		CP Median	CP Upper	CP Lower	
Average			Quartile	Quartile	
20.0%- 31.0%	24.5%	24.6%	27.7%	20.0%	

Table 3(b) Sources of CP

'Control Premium Study' published by FactSet Mergerstat, LLC	Others
21	3



## **Discount for Lack of Marketability**

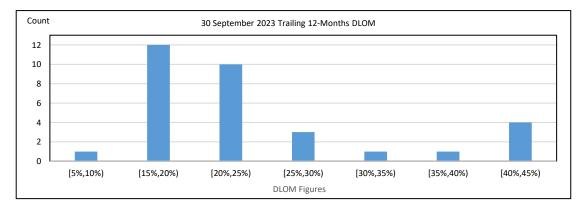
- 26 out of 355 circulars included valuation reports with the adoption of 32 discounts for lack of marketability.
- 71.9% of valuers quoted figures from the 'Stout Restricted Stock Study Companion Guide' by Stout Risius Ross, LLC.
- 28.1% of valuers quoted figures from other sources.

Table 4(a) Summary Statistics of DLOM adopted

DLOM Range	DLOM Average	DLOM Median	DLOM Upper Quartile	DLOM Lower Quartile
9.0% - 42.9%	22.9%	20.6%	26.0%	15.8%

Table 4(b) Sources of DLOM

'Stout Restricted Stock Study Companion Guide' by Stout Risius Ross, LLC	Others
23	9



# FY 2023 3<sup>rd</sup> Quarter Research Summary

Publish Date	Stock Code	Listed Entity	Valuation Subject(s)	Location <sup>1</sup>	Transaction Type	Equity Stake (%)	Connected Transaction	CP Figure	DLOM Figure
7-Jul- 2023	1527	Zhejiang Tengy Environmental Technology Co., Ltd	Zhejiang Tianjie New Energy Co., Ltd.	China	Major Transaction	95.0%	Yes	N/A	9.00%
24-Aug- 2023	1609	Chong Kin Group Holdings Limited	Chong Kin Group Holdings Limited	Hong Kong	Major Transaction	100.0%	No	N/A	17.10%
31-Aug- 2023	295	Kong Sun Holdings Limited	1) Dingbian Wanheshun New Energy Power Generation Limited 2) Wangshi Wangyuan Photovoltaic Power Development Limited 3) Yulin Zhengxin Electricity Limited 4) Shengzhou Yihui Photovoltaic Power Generation Limited 5) Dingbian Jingyang Electric Co., Ltd. 6) Dingbian County Zhixinda New Energy Limited	1) China	Very Substantial Disposal	1) 100.0% 2) 100.0% 3) 100.0% 4) 100.0% 5) 100.0% 6) 100.0%	No	1) 20.00% 2) 20.00% 3) 20.00% 4) 20.00% 5) 20.00% 6) 20.00%	1) 42.90% 2) 42.90% 3) 42.90% 4) 42.90% 5) 15.80% 6) 15.80%
11-Sep- 2023	8026	China Brilliant Global Limited	1) Shenzhen China Brilliant Property Services Company Limited 2) Brillink Holdings Limited	China Kazakhstan	Major Transaction	1) 100.0% 2) 18.9%	Yes	1) 22.60% 2) 23.30%	1) 20.50% 2) 20.50%

#### Remarks:

- 1. Location refers to the location of the valuation subject.
- 2. For each circular we studied, if there are more than one valuation subject involved:

  - we report in the above table in separate rows per valuation subject; and
    the CP and DLOM figures in each row weight equally in our statistical analysis, if any.

# **30 September 2023 Trailing 12-Months Research Summary**

Publish Date	Stock Code	Listed Entity	Valuation Subject(s)	Location <sup>1</sup>	Transaction Type	Equity Stake (%)	Connected Transaction	CP Figure	DLOM Figure
26-Oct- 2022	1165	Shunfeng International Clean Energy Limited	Xinjiang Pu Xin Cheng Da Energy Technology Limited	China	Very Substantial Disposal	100.0%	No	24.80%	15.80%
30-Oct- 2022	6828	Beijing Gas Blue Sky Holdings Limited	Beijing Gas Group (Teng County) Co., Ltd	China	Major Transaction	51.0%	Yes	31.00%	16.20%
13-Nov- 2022	1098	Road King Infrastructure Limited	PT Jasamarga Semarang Batang	Indonesia	Major Transaction	39.8%	No	28.85%	27.34%
21-Nov- 2022	757	Solargiga Energy Holdings Limited	Qujing Yangguang New Energy Co., Ltd.	China	Very Substantial Disposal	45.0%	Yes	29.40%	31.10%
15-Dec- 2022	3638	Huabang Technology Holdings Limited	Legend International Food Limited and Shag Mei International Food Limited	Hong Kong	Major Transaction	100.0%	No	26.50%	20.60%
23-Dec- 2022	994	CT Vision S.L. (International) Holdings Limited	Win Win Way Investment Holdings Limited	Hong Kong	Major Transaction	100.0%	No	27.40%	20.60%
29-Dec- 2022	8032	Viva China Holdings Limited	LionRock Capital Partners QiLe L.P. Limited	China	Very Substantial Acquisition	49.0%	Yes	N/A	35.00%
18-Jan- 2023	3377	Sino-Ocean Group Holding Limited	Chengdu Qianhao Property Services Company Limited	China	Major Transaction	50.0%	No	N/A	25.60%
20-Jan- 2023	674	China Tangshang Holdings Limited	Puning Huachuangwen Industrial Development Co., Ltd.	China	Very Substantial Acquisition	70.0%	Yes	N/A	20.60%
24-Feb- 2023	834	China Kangda Food Company Limited	Qingdao Kangda-Eurolap Rabbit Selection Co., Ltd.	China	Major Transaction	70.03%	Yes	25.00%	15.80%
27-Feb- 2023	750	China Shuifa Singyes Energy Holdings Limited	Shuifa Energy (Tongyu County) Co., Ltd. and Shuifa Clean Energy Co., Ltd.	China	Major Transaction	100.0%	Yes	20.00%	15.00%
28-Feb- 2023	498	Blue River Holdings Limited	Paul Y. Engineering Group Limited	HK, China, Macau, SEA	Major Transaction	29.75%	Yes	N/A	15.80%
22-Mar- 2023	472	New Silkroad Culturaltainment Limited	Beijing Chaolaichaowang Culture Media Company Limited	China	Major Transaction	100.0%	Yes	22.90%	15.80%

Publish Date	Stock Code	Listed Entity	Valuation Subject(s)	Location <sup>1</sup>	Transaction Type	Equity Stake (%)	Connected Transaction	CP Figure	DLOM Figure
31-Mar- 2023	1582	CR Construction Group Holdings Limited	Zhejiang Construction Investment Environment Engineering Company Limited	China	Major Transaction	100.0%	Yes	27.60%	20.60%
3-Apr- 2023	1400	Moody Technology Holdings Limited	Leader Elastic Limited	China	Very Substantial Acquisition	81.0%	No	28.20%	17.00%
26-Apr- 2023	1515	China Resources Medical Holdings Company Limited	1) Liaoning CR Healthcare Group; 2) Shenzhen CR Healthcare; 3) JE Subjects	China	Major Transaction	1) 76.1% 2) 100.0% 3) 80.0%	Yes	28.70%	15.80%
8-May- 2023	510	Cash Financial Services Group Limited	Cash Algo Finance Group International Limited and its subsidiaries	China	Major Transaction	51.0%	Yes	24.40%	20.60%
25-May- 2023	1611	New Huo Technology Holdings Limited	Pantene Group	Hong Kong	Major Transaction	100.0%	No	26.00%	29.00%
30-May- 2023	2107	First Service Holding Limited	Century Golden Resources Services Group Co., Ltd	China	Major Transaction	8.0%	No	N/A	24.00%
9-Jun- 2023	1855	Zonqing Environmental Limited	Jilin Modern Zhongqing	China	Major Transaction	87.5%	Yes	28.00%	20.50%
28-June- 2023	1758	Bojun Education Company Limited	1) Sichuan Zhengzhou Education Investment Company Limited 2) Sichuan Gao Investment Company Limited	China	Very Substantial Acquisition	51.0%	No	N/A	24.00%
28-Jun- 2023	1085	Hengxin Technology Ltd	Zhejiang Zhongguang New Energy Technology Co., Ltd	China	Major Transaction	44.5%	Yes	22.60%	15.70%
7-Jul- 2023	1527	Zhejiang Tengy Environmental Technology Co., Ltd	Zhejiang Tianjie New Energy Co., Ltd.	China	Major Transaction	95.0%	Yes	N/A	9.00%
24-Aug- 2023	1609	Chong Kin Group Holdings Limited	Chong Kin Group Holdings Limited	Hong Kong	Major Transaction	100.0%	No	N/A	17.10%

Publish Date	Stock Code	Listed Entity	Valuation Subject(s)	Location <sup>1</sup>	Transaction Type	Equity Stake (%)	Connected Transaction	CP Figure	DLOM Figure
31-Aug- 2023	295	Kong Sun Holdings Limited	1) Dingbian Wanheshun New Energy Power Generation Limited 2) Wangshi Wangyuan Photovoltaic Power Development Limited 3) Yulin Zhengxin Electricity Limited 4) Shengzhou Yihui Photovoltaic Power Generation Limited 5) Dingbian Jingyang Electric Co., Ltd. 6) Dingbian County Zhixinda New Energy Limited	1) China 2) China 3) China 4) China 5) China 6) China	Very Substantial Disposal	1) 100.0% 2) 100.0% 3) 100.0% 4) 100.0% 5) 100.0% 6) 100.0%	No	1) 20.00% 2) 20.00% 3) 20.00% 4) 20.00% 5) 20.00% 6) 20.00%	1) 42.90% 2) 42.90% 3) 42.90% 4) 42.90% 5) 15.80% 6) 15.80%
11-Sep- 2023	8026	China Brilliant Global Limited	Shenzhen China Brilliant     Property Services Company     Limited     Brillink Holdings Limited	China Kazakhstan	Major Transaction	1) 100.0% 2) 18.9%	Yes	1) 22.60% 2) 23.30%	1) 20.50% 2) 20.50%

#### Remarks:

- 1. Location refers to the location of the valuation subject.
- 2. For each circular we studied, if there are more than one valuation subject involved:
  - we report in the above table in separate rows per valuation subject; and
  - the CP and DLOM figures in each row weight equally in our statistical analysis, if any.

#### **Further Research and Analysis**

The above table represents an extract of our comprehensive research. Further research data and analysis are available upon request.

For details, please contact Kenneth Ma, Director of Moore Transaction Services Limited, at kennethma@moore.hk.

#### **How Moore Transaction Services Can Help**

- Moore is a global accounting and advisory network with over 34,000 people in 522 offices across 112 countries, connecting and collaborating to take care of your needs.
- Our clients range from quoted companies and large private companies to smaller owner-managed businesses, covering a wide variety of industry sectors.
- Our Transaction Services Team comprises charter holders or members of professional bodies such as CFA, CAIA, CESGA, RICS and HKICPA.
- We have extensive sector knowledge to provide customised advice to suit each client, considering their size, capabilities and goals.
- Backed by our international network, we have the capabilities to provide clients with all solutions and expertise they require and wherever they choose to do business.

#### **Contact Us**



PATRICK ROZARIO Managing Director

T +852 2738 7769
E patrickrozario@moore.hk



KENNETH MA Director

T +852 2738 4633 E kennethma@moore.hk



www.moore.hk